STI Stopper[®] II



PRODUCT OVERVIEW

This protective cover has been helping to stop false fire alarms around the world for more than 30 years, without restricting legitimate alarms. All models offer excellent protection against physical damage (both accidental and intentional) and several against severe environments both inside and out. It is ideal for schools, colleges, hospitals, nursing homes, stores, hotels and public buildings of almost every kind where there is a threat of false alarms.

HOW IT WORKS

Stopper II consists of a clear, tamperproof, tough polycarbonate shield and frame, but the line includes models with the option of a piezo horn, spacer, Form "C" dry relay contact and gaskets. The cover accommodates most manual pull stations. When the Stopper II with horn is lifted to gain access to the protected alarm, a piercing self-contained 95 or 105 dB warning horn (at one foot) sounds. Immediate attention is drawn to the area and a prankster will either run or be caught. The cover is connected to the frame by a cable. When the cover is lifted, it drops off of the frame and a horn will sound (models with horn) until the cover is snapped back onto the frame or for the life of the battery.

FEATURES

- Proven effective for more than 30 years to help stop false fire alarms without restricting legitimate alarms.
- Can be used as a guard against physical damage to a manual pull station, with or without the optional warning horn.
- Optional horn has a choice of 95 or 105 dB at one foot.
- Standard red units have "In Case of Fire..." label unless specified with "no label" or "custom label" (extra charge for custom label).
- Horn housing is available in red, blue, green or yellow with optional custom labeling.
- When covering a pull station outside, UL requires stations to be listed for outdoor use.
- Larger sizes and surface mounted pull stations accommodated with STI-3100 conduit spacer.
- Weather models have closed cell gaskets.
- Power source is a 9V DC alkaline battery included on standard Stopper II (remote powered unit available).
- "RC" models include one Form "C" dry relay contact and are capable of operating from 9-24V DC remote power or 9V DC battery power.
- Protect devices such as EPOs, call boxes, telephones and emergency shutdowns by changing the color and messaging.
- Typical working properties of polycarbonate are -40° to 250°F (-40° to 121°C).
- · With backplate and gaskets, NEMA 3R.
- UL Listed to U.S. and Canadian safety standards (also for custom labeling).
- Three year guarantee against breakage of polycarbonate in normal use (one year on electro mechanical and electronic components).



STI Stopper[®] II

Dimensions and Technical Information

MODELS AVAILABLE

Stopper® II Models Indoor Use

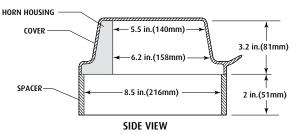
STI-1100	With horn for flush mount
STI-1100RC*	With horn and relay flush mount
STI-1130	With horn and spacer
STI-1130RC*	With horn and relay with spacer
STI-1200	Without horn flush mount
STI-1230	Without horn with spacer

Weather Stopper[®] with gaskets

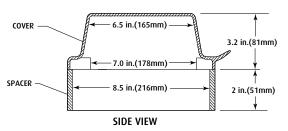
(Indoor	/Outdoor	rated)

STI-1150	Stopper II with horn flush mount	
STI-1150RC*	Stopper II with horn and relay flush mount	
STI-1155	Stopper II with horn and spacer	
STI-1155RC*	Stopper II with horn, relay and spacer	
STI-1250	STI-1200 flush mount and gasket	
STI-3150	STI-1200 with spacer and gaskets	
Accessories		
STI-3100	2" conduit spacer with 1/2" conduit entry (no	
	gaskets included)	
STI-3104	2" conduit spacer with 3/4" conduit entry	
	(includes one 3/4" conduit entry gasket)	
STI-1102	Replacement horn for cover with alarm	
CUSTOM-LBL	Custom text message for horn housing	
STI-1280	Backplate for Stopper II and Weather Stopper	

COSTON-LBL	Ousloth lext message for norm housing
STI-1280	Backplate for Stopper II and Weather Stopper
	series



MODELS WITH HORN (STI-1100 Series)



MODELS WITHOUT HORN (STI-1200 AND STI-3150 Series)

EXTERNAL DIMENSIONS: • Flush 7.2 W x 10.2 H x 3.3 D in. (183x259x84mm)

APPROVALS & WARRANTY

TESTING

- It has been tested and approved or listed by:
- · UL/cUL Listed No. S2466
- \cdot For fire alarm applications, UL38 requires outdoor listed stations for outdoor use
- · Factory Mutual No. OG6A2.AY (STI-1100 and STI-1130 only)
- · State of California (obtain local fire marshal approval)
- · NEMA 3R (only models with backplate and gaskets)
- · MEA 49-00-E (STI-1200)
- · ADA Compliant (UL Certified No. S2466)
- · IP44

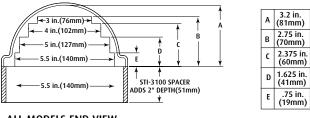
WARRANTY

Three year guarantee against breakage of polycarbonate in normal use (one year on electro mechanical and electronic components).

IMPORTANT NOTICE

Stopper II "FIRE" models are intended to be used in areas where the incidence of false fire alarms from manual pull stations is high or has proven to be a serious problem. Any disadvantage of this device is more than balanced when one considers the consequences of false fire alarms, especially if fire service personnel and equipment are responding to a false fire alarm when they are needed for a real fire somewhere else. Add to this the disruption to the facility when false alarms occur. If you have, or may have, a problem with false fire alarms or physical/weather damage to your fire alarm activation devices, the Stopper II could prove invaluable.

*WARNING: A For RC models: UL Listing does not permit relay contacts to connect to the fire alarm or a life safety function. The power supply for horns, according to UL Listing, cannot be connected to a UL Listed fire alarm system. For electrical specifications see install book. RC models contain one set of Form "C" dry contacts. Contacts rated 30 VAC/VDC 1 amp.



ALL MODELS END VIEW

• Surface 7.2 W x 10.2 H x 5.5 D in. (183x259x140mm)



Safety Technology International, Inc. 2306 Airport Road Waterford, Michigan 48327, USA Tel: 248-673-9898 Fax: 248-673-1246 Tollfree: 800-888-4784 info@sti-usa.com www.sti-usa.com Unit 49G Pipers Road Park Farm Industrial Estate Redditch, Worcestershire B98 OHU England Tel: 44 (0) 1527 520 999 Fax: 44 (0) 1527 501 999 Free: 0800 085 1678 (UK) www.sti-europe.com